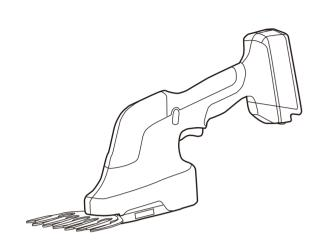
greenworks[®]

Quick Start Guide

24V GARDEN SHEAR



Depending on the model purchased, packaging will contain different accessories and parts.
Refer to the package for more details.

greenworks^{*}



Europe www.greenworkstools.eu



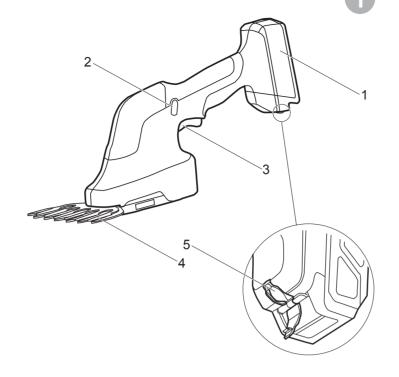
USA www.greenworkstools.com



Canada www.greenworkstools.ca

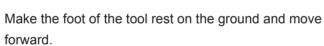
Rev B


KNOW YOUR MACHINE



- 1. Battery compartment
- 2. Lock-off button for on/off switch
- 3. On/Off switch
- 4. Blade assembly
- 5. Socket for charge plug

OPERATION TIPS






Move the tool alone objects

INSTALLATION

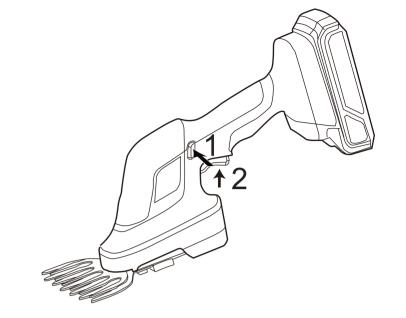
Install the battery






OPERATION

Start the machine









OPERATE WITH TELESCOPIC SHAFT

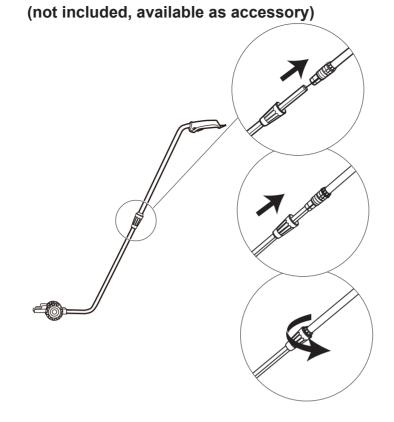
Connect the telescopic shaft

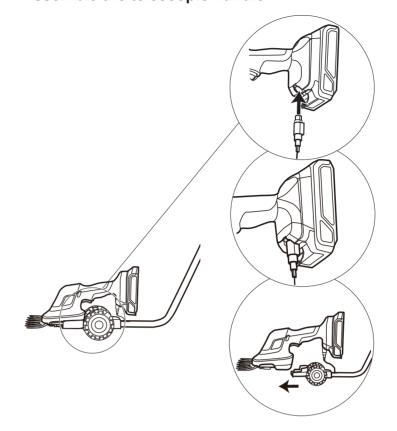
Assemble the telescopic handle

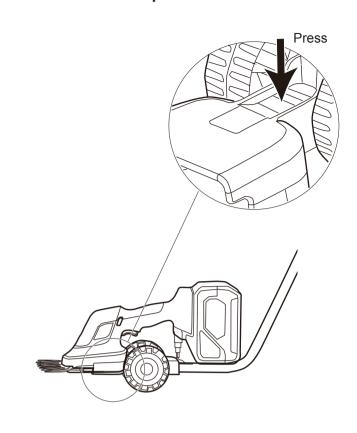












Start the machine

MAINTENANCE

Replace the blade assembly









